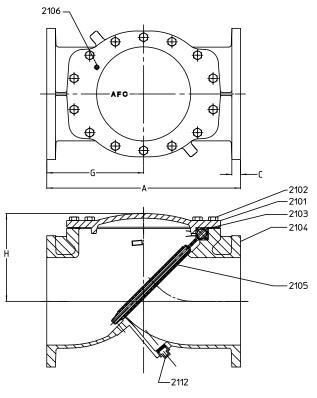
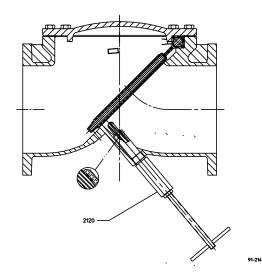
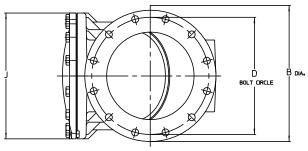
AMERICAN Flow Control Submittal Information

14" - 16" SERIES 2100 RESILIENT SEATED CHECK VALVE





Size	14	16
Α	31.00	36.00
В	21.00	23.50
С	1.38	1.44
D	18.75	21.25
Е	12 - 1.13	16 - 1.13
G	15.50	17.00
Н	14.19	15.63
J	20.13	22.88
Weight	558 lbs.	778 lbs.



Ref. No.	Description	Material
2101	Bonnet	Ductile Iron ASTM A536 Grade 65-45-12
2102	Bonnet Bolts	304 Stainless Steel
2103	Bonnet Gasket	EPDM Rubber
2104	Flanged Ends Body	Ductile Iron ASTM A536 Grade 65-45-12
2105	Disc	See Note 6
2106	Pipe Plug, 3/8" NPT	Stainless Steel
2112	Pipe Plug, Square Head	Stainless Steel
2120	Backflushing Actuator	Assembly

NOTES:

- 1. Series 2100 Check Valves meet or exceed requirements of ANSI/AWWA C508.
- 2. 250 psig rated working pressure, 500 psig test pressure.
- 3. Bolt patterns of class 125 flanged ends are in accordance with ANSI/AWWA C110/A21.10 (ASME B16.1 class 125).
- 4. Body and bonnet coated with fusion-bonded-epoxy coating in compliance with ANSI/AWWA C550.
- 5. Valves have manufacturer's name, pressure class and year of manufacture cast on body or bonnet.
- 6. Disc is ductile iron with stainless steel shaft and nylon reinforcement, all encapsulated with EPDM rubber.
- 7. 3"-16" valves are Certified to NSF/ANSI 61 & 372.



THE RIGHT WAY

AMERICAN Flow Control P.O. Box 2727 Birmingham, Al. 35202-2727 Phone: 800-326-8051 Fax: 800-610-3569 Email: afcsales@american-usa.c Waterous Company 125 Hardman Avenue South South St. Paul, Mn. 55075-1191 Phone: 888-266-3686 Fax: 800-601-2809 Email: afcsales@american-usa.com

WWW.AMERICAN-USA.COM